🥏 Tsurumi Pump

SPECIFICATIONS | Model

50PU2.4S

Sewage / Wastewater Pumps

PU-series

0.4kW, 1-phase

Type of Pump

Submersible vortex pump made of 304 stainless steel and resin suitable for pumping sewage, wastewater, storm water, etc.

Type of Fluid Sewage, wastewater, and water carrying solid matters

Temperature: 0 to 40°C

Discharge Bore 50mm

Motor Output 0.4kW

Power Supply Single-phase

Starting Method Capacitor Run

Motor Continuous-duty rated, dry-type induction motor

Insulation Class: E Degree of Protection: IP68

No. of Poles & Speed (Synchronous Speed) 2-pole, 3000/3600min⁻¹ (50/60Hz)

 Power Supply Voltages & Rated Currents

 50Hz
 60Hz

 220V - 3.2A
 110V - 5.7A

 230V - 3.1A
 220V - 2.9A

 240V - 3.0A
 220V - 2.9A

Power Cable

Sheath: PVC Standard Length: 5m 100 to 240V supply: 1 × 3 × 1.25mm², O.D. 10.1mm

Dry Weight (excluding cable) Standard Model: 7.1kg Auto & Auto-Alternation Model: 7.8kg

Impeller

Vortex impeller made of glass-fiber reinforced PPO

Solids Passage 50Hz – ¢35mm 60Hz – ¢35mm

Cable Entry with Anti-Wicking Block

Watertight cable entry with strain-relief device. The antiwicking block prevents water incursion due to capillary action should the power cable be damaged or the end submerged.

Bearings

Permanently lubricated, deep-groove, double-shielded C3 ball bearings

Shaft 304 stainless steel

Shaft Seal (Mechanical Seal) Furnished with a double-face mechanical seal located in oil chamber. Both upper and lower seal faces always run in a clean environment.

Upper Seal Faces: Ceramic + Carbon Lower Seal Faces: SiC + Ceramic

OIL LIFTER (Patented)

Equipped in oil chamber. It forcibly supplies lubricating oil to the mechanical seal and continues to supply the oil to the upper seal faces even if lubricant falls below the rated volume.

Type of Lubricating Oil & Volume Liquid Paraffin (ISO VG32), 240ml

Motor Protection Device

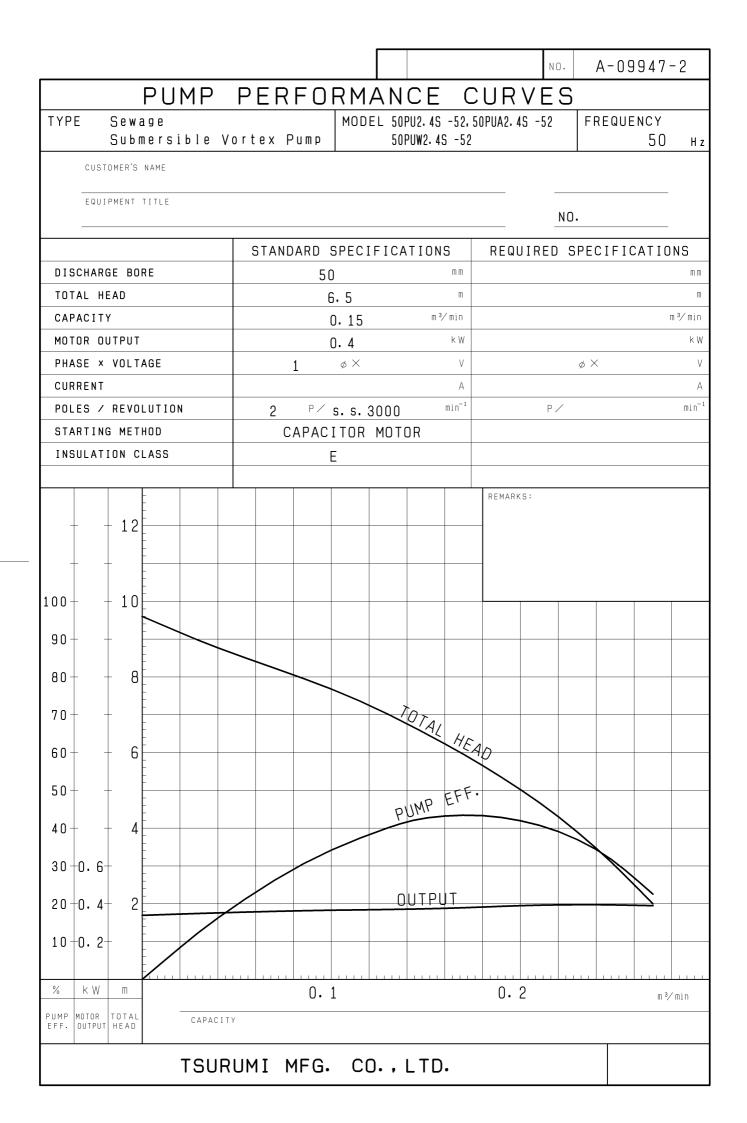
A miniature thermal protector is embedded in each winding of the motor. Should excessive heat builds up, the bimetal strip opens to cause the control panel to shut the power supply.

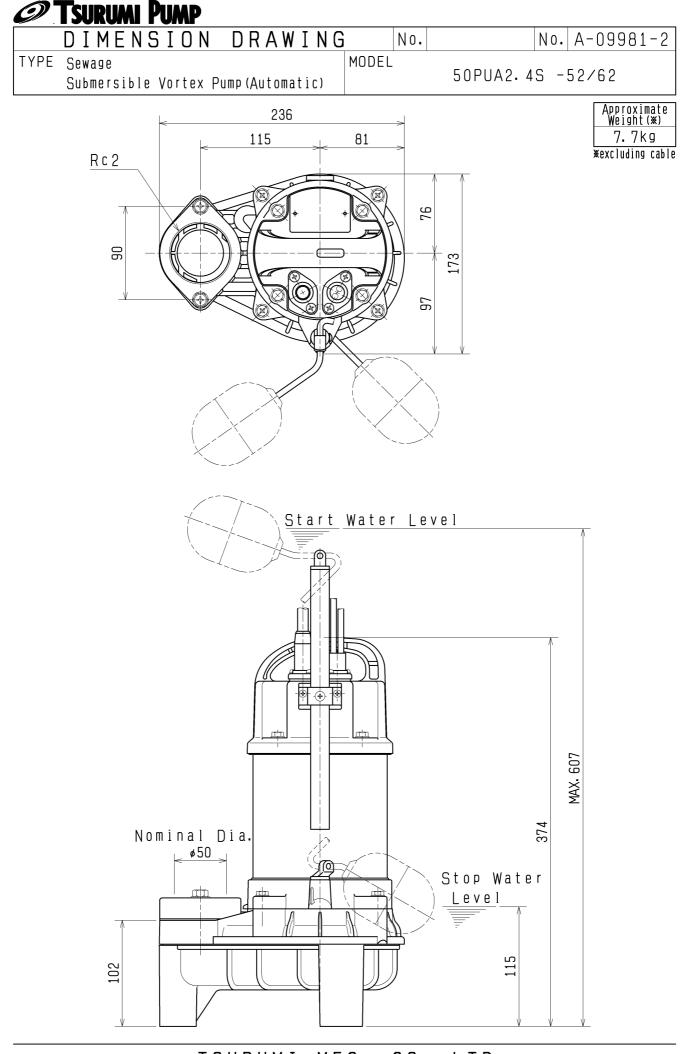
Optional Accessories

TOK Set (Guide Rail Fitting Type)

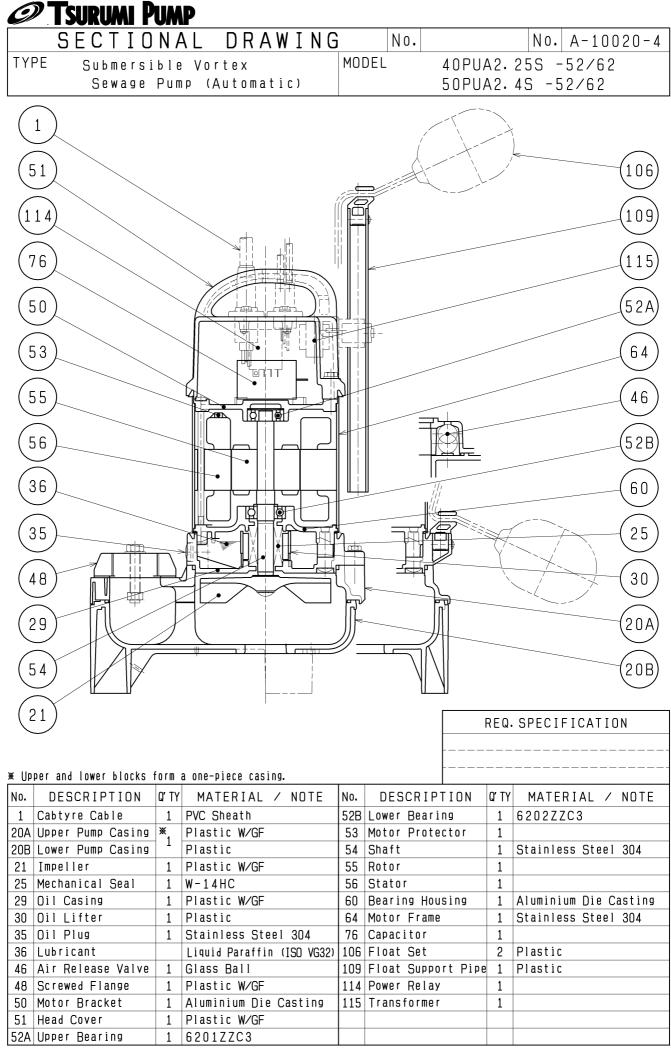
- Duckfoot Bend
- Guide Support
- Guide Hook
- Lifting Chain 4m (with Shackles)

TSURUMI MANUFACTURING CO., LTD.





TSURUMI MFG. CO., LTD



TSURUMI MFG. CO., LTD